KSB10 // FLORENTINE JR.

DECORATIVE SPLIT BASE





The Florentine Jr. offers elegance and style with an historic feel. The cast aluminum clam shell base offers easy installation and is available with either a round or fluted aluminum or steel shaft.

SPECIFICATIONS

MATERIAL:

Cast Aluminum

WEIGHT:

32 lbs

BASE HEIGHT:

17.75"

BASE WIDTH:

17"

HANDHOLE HEIGHT:

9

MAX. OPENING:

5.75"

MAX. BUTT SIZE:

5.625" (Non-tapered) 5.75" (0.14"/ft Tapered)

MAX. BASEPLATE:

11.25" (1" THK. SQUARE) 12.25" (0.75" THK. SQUARE) 14.5" Ø (1" THK. CIRCLE) 16" Ø (0.75" THK. CIRCLE)

MAX. ANCHOR BOLT PROJECTION: 4.5"

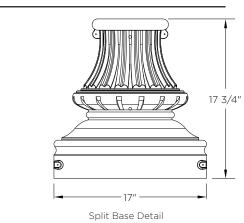
COMPATIBLE POLES

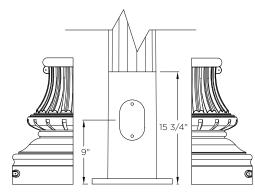
Pole butt Size
4
4.5
5 *
5.56 *
5.75 *
5.25*
5.75*

^{*} Recommended size

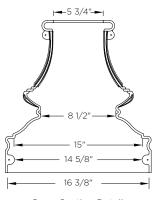
Note: Recommended sizes reflect those with the best overall looking fit of pole and base combination.

BASE DIMENSIONS





Split Base Detail with Shaft



Cross Section Detail

05-18-202



