The beauty of **BOLLARDS**



GROUP

Innovative Bollard Design. Stylish, Functional and Durable.

StressCrete Group is proud to present an extensive line of lighted and nonlighted bollards. Many have been specifically created to complement a broad range of matching poles.

Historically, bollards were originally used for the purely functional purpose of tying up ships at dockside. Early landscape architects borrowed from the stand alone marine bollard and started using less massive designs to delineate special areas.

Today, bollards are specified regularly on all kinds of landscaping and streetscaping projects. StressCrete Group offers bollards in both concrete and aluminum with many different available options, making each one unique. Whether lighted for functionality or nonlighted, our bollards will add style to any setting.

LED OPTION:

Available with our leading edge LED technology, combining lighting performance and efficiency with classic sophistication.



LARGE LOUVER OPTION:

For increased light output, choose to customize your bollard with Large Louvers.
This unique look will add personality to any setting.

* Not available in The Monitor or The Martello Square.



UPLIGHT OPTION:

Many of our bollards are available with an uplight option (HID only). A perfect way to highlight landscape and outdoor features, uplight bollards truly make a statement.

* Not available in LED.
* Not available with The Monitor or The Martello Square.





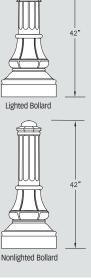
CONCRETE

The Washington ▶

This bollard version of the ever popular Washington pole is a crowd pleaser at any time, whether used on its own to delineate a pathway or other landscape feature, or to match an overhead street or area lighting scheme on a more comprehensive project. Available in lighted or nonlighted versions, the Washington can be specified for direct burial or base plate mounting in any of the StressCrete Decor colors with etched finish.







◀ The Sheridan

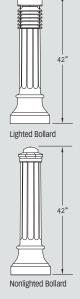
With roots in one of the most popular ornamental concrete poles from the early 1920's, this bollard was crying out to be born. The Sheridan bollard, available in all StressCrete's beautiful etched or polished Decor colors, can be specified for either direct burial or base plate mounting. It will undoubtedly find its way onto many landscapes both on its own merits, and as the finishing touch to lighting projects utilizing the Sheridan pole.



◀ The Canterbury

Designed to complement the Canterbury family of spun concrete poles, the clean classical lines of this bollard will add ambience to any setting. When paired with the Canterbury spun concrete pole available in heights up to 30', it creates a truly complete look for city parks and waterfront settings. This bollard is available in etched finish and can be specified for economical direct burial or base plate mounting.

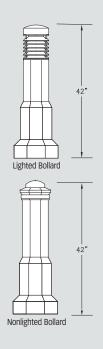




The Traditional ▶

A bollard with a 10 flute shaft and gracefully expanded base enables a tie in with traditional themes without taking up a great deal of space. The Traditional can also be used in conjunction with a matching post top pole. Available in all the beautiful StressCrete etched Decor colors, the Traditional may be specified as suitable for base plate mounting or direct burial.






C O N C R E T E

◆ The Classic

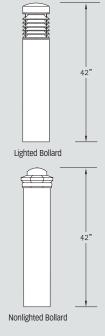
The Classic pole has been a very popular style and is also available as a bollard in spun concrete. This concrete version forms a part of the Classic pole family with heights up to 30'. Available as a lighted or nonlighted bollard the spun concrete Classic can be ordered in either etched or polished finish. It is available in all the beautiful StressCrete Decor colors and can be ordered direct buried or with base plate mounting.

The Talisman ▶

Originally designed to complement the Talisman pole family, this bollard can be used as an eye catching solo act, or as a lighted or nonlighted member of the Talisman installation. Offering all the benefits of StressCrete's Decor colors, this low maintenance bollard is available in etched finish and can be specified for economical direct burial or base plate mounting.









◆ The Silhouette

The clean uncluttered lines of the Silhouette makes this the go "anywhere" bollard that will fit with any outdoor theme. This spun concrete version is available in all of the StressCrete Decor colors in the etched finish. The Silhouette can more than hold its own with the more complex designs of other bollards. The concrete version can be specified for the economy of direct burial as well as for base plate installation.

The Monitor ▶

This truly unique design with undertones of its marine ancestry has caused comment wherever it has been installed. Originally available in lighted form only, it can now also be ordered as a nonlighted unit. Available in all the zero maintenance StressCrete Decor colors in etched or polished finish, it can be specified as base plate or direct burial installation.





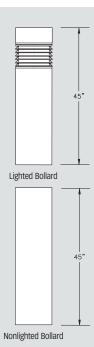
◆ The Belmont

Like the Talisman, the Belmont is a member of a complete pole family, and can either be used as such, or on its own where other lighting is not needed. The Belmont is available in both etched and polished finish in all of StressCrete's famous Decor colors, and can be specified for economical direct burial or base plate mounting.

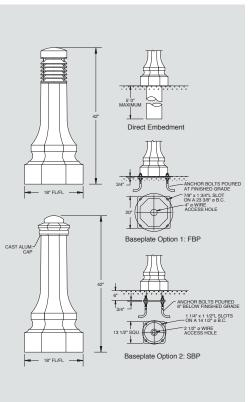
The Martello Square ▶

Like the historic towers that dotted the woods and moors of Europe, the Martello is massive and rugged. At 12" square and 45" high, it is large enough to make a definite statement, yet pleasing enough to attract the eye. Available in either the etched or polished finishes of StressCrete's beautiful Decor colors, the Martello can be specified as either direct buried or base plate mounted.

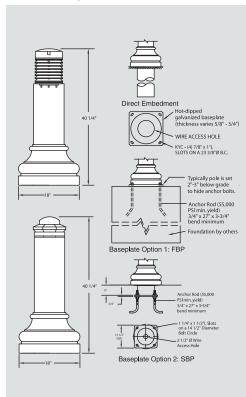




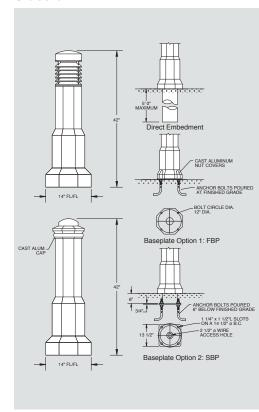
Belmont



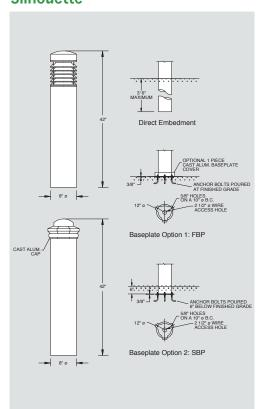
Canterbury



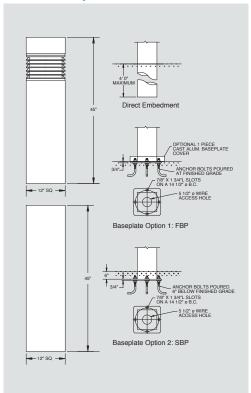
Classic



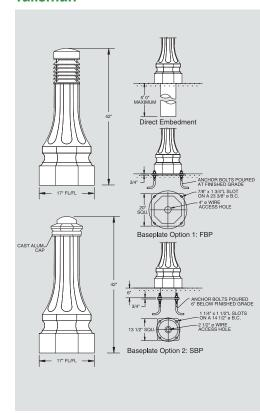
Silhouette



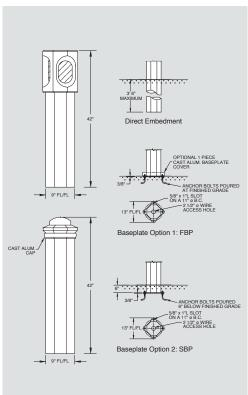
Martello Square



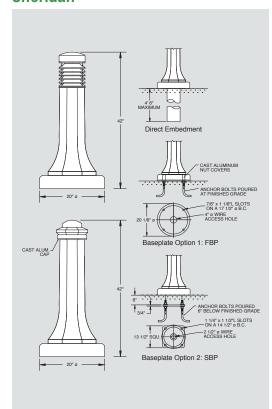
Talisman



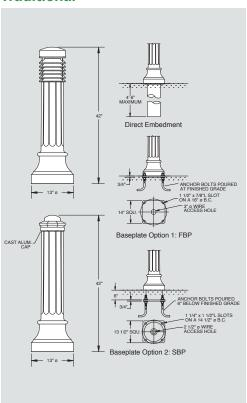
Monitor



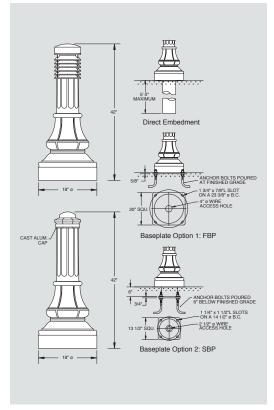
Sheridan



Traditional

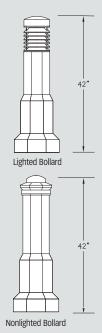


Washington









M E T A L

◀ The Classic

The Classic has been so successful both as a pole and a bollard in spun concrete, that it was decided to offer it in cast aluminum for those occasions when a painted metal finish was preferred. The aluminum version is teamed with a 15' matching pole. Available lighted or nonlighted, the cast aluminum Classic can be finished in all the KingCoat $^{\text{TM}}$ colors.

The Canterbury ▶

A heavy duty extruded aluminum shaft coupled with a flared base ensures that this decorative but contemporary design will add character to any landscape, particularly when used in conjunction with the Canterbury pole. Finished in any of the dazzling array of KingCoat™ colors, the Canterbury awaits to complement your next project.





The Colonial ▶

Like the pole family that bears the same name, the appearance of the Colonial has a decidedly traditional flavor. Made of rugged cast aluminum and finished in any of the wide variety of KingCoat™ colors, the Colonial will add luster to any project on which it is used.





■ The Washington

Constructed of heavy duty cast aluminum, the popular Washington style will complement any street or landscaping project. Also available as a spun concrete bollard and matching concrete pole, this bollard is suitable in cases where a metal finish is preferred. It is finished in any of the high quality $KingCoat^{TM} Colors$.






◆ The Silhouette - Fluted

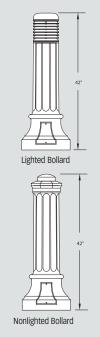
With a very similar look to the standard Silhouette bollard, this fluted version adds a more decorative element to any landscape. Constructed in heavy wall extruded aluminum, it can be finished in all the KingCoat™ colors. As with all metal bollards, it is available in base plate installation only; in lighted or nonlighted versions.

The Silhouette ▶

The clean uncluttered lines of the Silhouette makes this the go "anywhere" bollard that will fit with any outdoor theme. Constructed in heavy wall extruded aluminum it can be finished in all the KingCoat™ colors. As with all metal bollards, it is available for base plate installation only; in lighted or nonlighted versions.





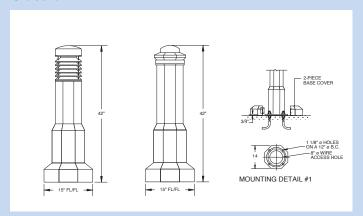


◆ The Traditional

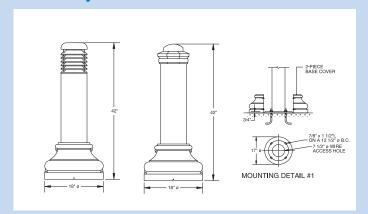
The newest addition to the aluminum bollard family, the Traditional aluminum bollard has the same look as the matching concrete version. Available in lighted or nonlighted (shown in photo), its smaller stature is ideal for removable applications.

METAL MOUNTING OPTIONS

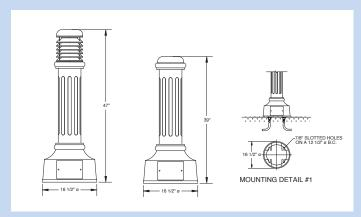
Classic



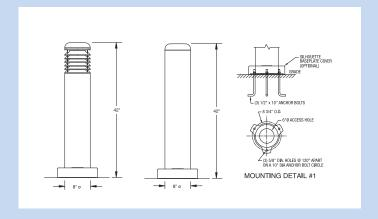
Canterbury



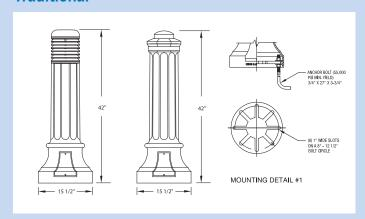
Colonial



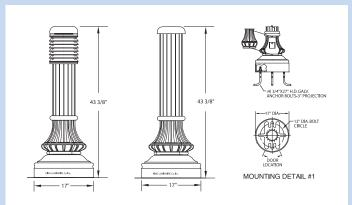
Silhouette



Traditional

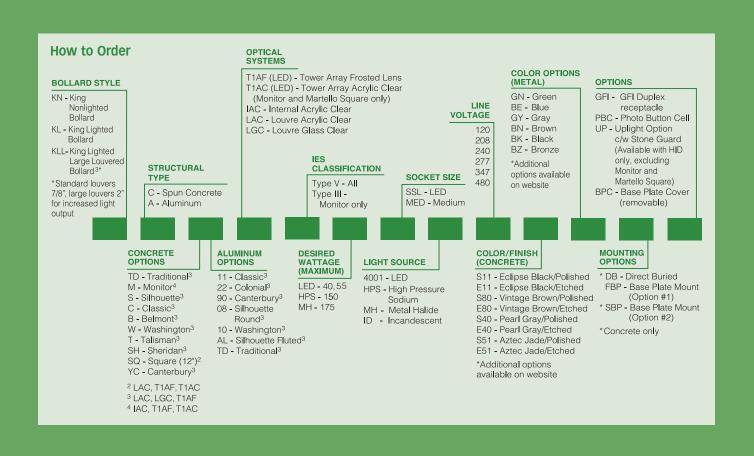


Washington





The beauty of **BOLLARDS**



StressCreteGROUP

9200 Energy Lane Northport, Alabama 35476 (205) 339-0711 1153 State Route 46 North P.O. Box 266 Jefferson, Ohio 44047 1-800-268-7809

14503 Wallick Road Atchison, Kansas 66002 (913) 255-3112 840 Walkers Line, P.O. Box 7 Burlington, Ontario L7R 3X9 (905) 632-9301 1-800-268-7809 695 Arvin Avenue Stoney Creek, Ontario L8E 5R2 (905) 632-9301 1-800-268-7809